

Canada's Premiers Quarterly Approval Ratings Q3 September 2021



This survey is a regular quarterly sounding of Canadian adults concerning the approval rating of their Provincial Premier. Because of extremely small sample sizes, approval ratings cannot be provided for Prince Edward Island, Nunavut, the Northwest Territories, and the Yukon. The question asked (since 2013) every quarter is: Do you approve or disapprove of the performance of [insert name of premier] and [Choose One: Strongly approve/Moderately approve/Moderately disapprove/Strongly disapprove/Not sure] Results are reported as recorded and not rebased. The results shown are Top 2 Box only.

Guide

Increased since June 2021 +
Decreased since June 2021 No change since June 2021 N/C

Methodology

These are some of the findings released by Maru Public Opinion from a survey undertaken between August 26 and September 8, 2021, by Maru/Blue of 5278 randomly selected Canadian adults who are Maru Voice Canada online panelists. For comparison purposes, a probability sample of this size has an estimated margin of error (which measures sampling variability) of +/- 1.4%, 19 times out of 20. The results have been weighted by education, age, gender, and region (and in Quebec, language) to match the population according to Census data which ensures the sample is representative of the entire adult population of Canada. Discrepancies in or between totals when compared to the data tables are due to rounding. Panel and data services provider https://www.marugroup.net/maru-blue is deeply rooted in the Maru/HUB technology platform and offers on-demand, high quality, highly scalable online community samples of deeply engaged, known respondents. Because of extremely small sample sizes, approval ratings cannot be provided for Prince Edward Island, Nunavut, the Northwest Territories, and the Yukon.

Excerpts from this release of findings should be properly attributed, with interpretation subject to clarification or correction. Maru Public Opinion does not do any work for any political party.

Maru Public Opinion polls with supporting detailed tables are found here: https://www.marugroup.net/public-opinion-polls/canada

For more information contact:

John Wright CAIP, FRCGS
Executive Vice President
Maru Public Opinion
2 Bloor St E Suite 1600, Toronto, ON M4W 1A8
Direct: 1-416-700-4218

Mobile: 1-416-919-2101 john.wright@marublue.com

maru



Canadian Premiers Approval Ratings at a Glance in June compared to March 2021



Moe SK 63% -1



Tim Houston NS 58% --*



Horgan BC 58% -2



Legault Quebec 58% -4



Higgs NB 52% -4



Furey NL 48% -11



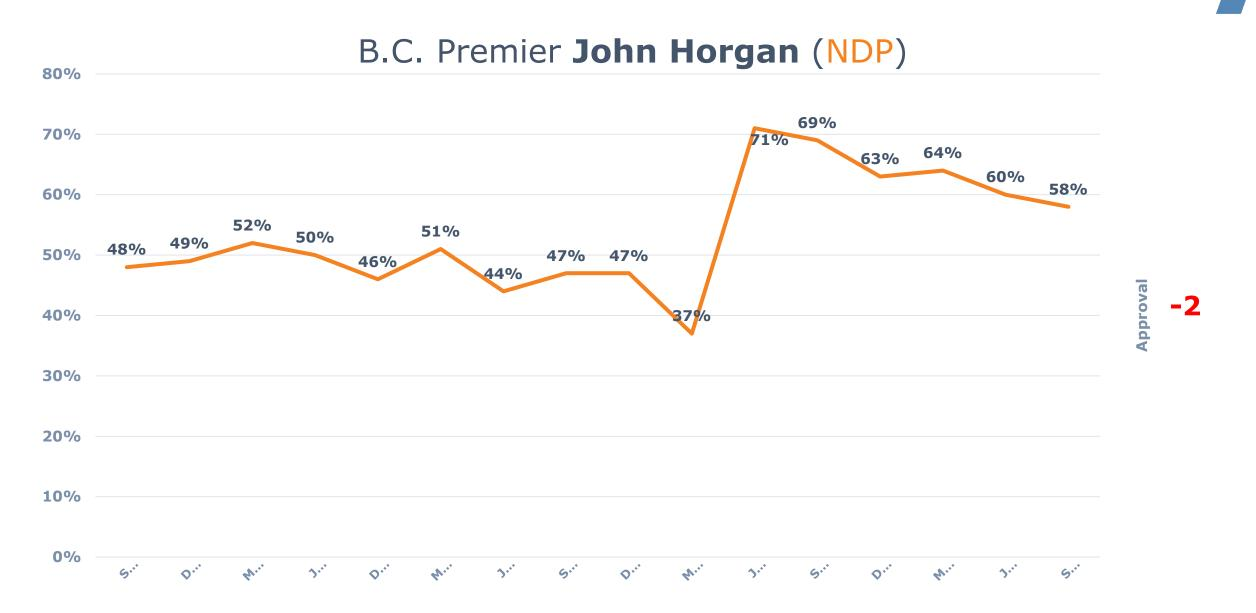
Ford ON 42% +2

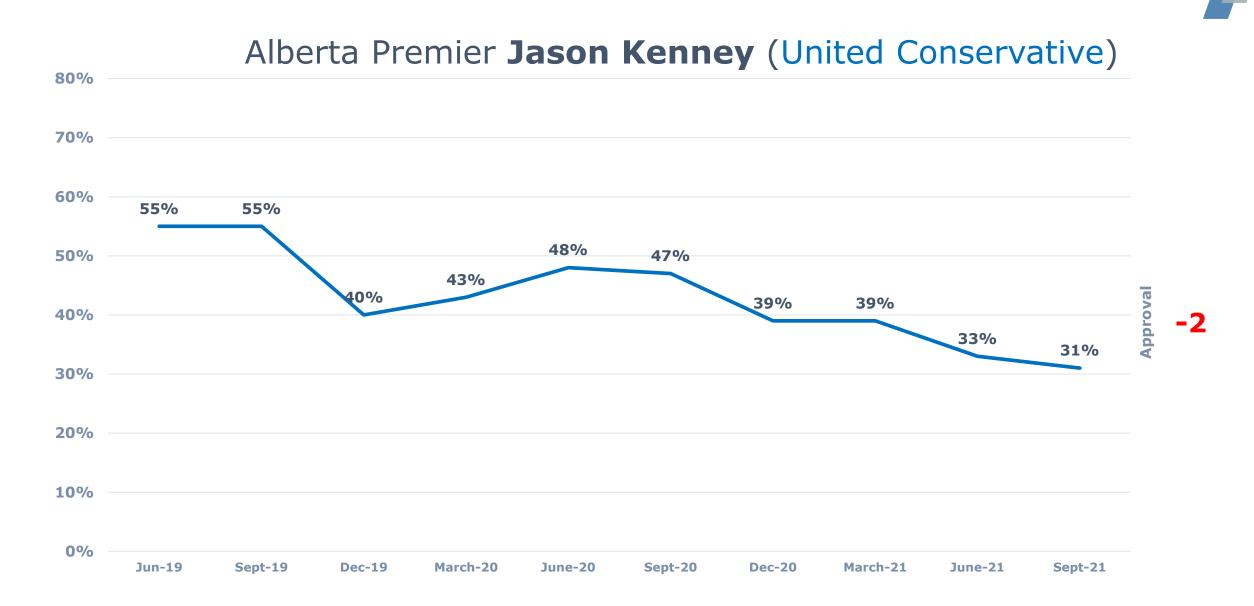


Pallister MB 34% +1

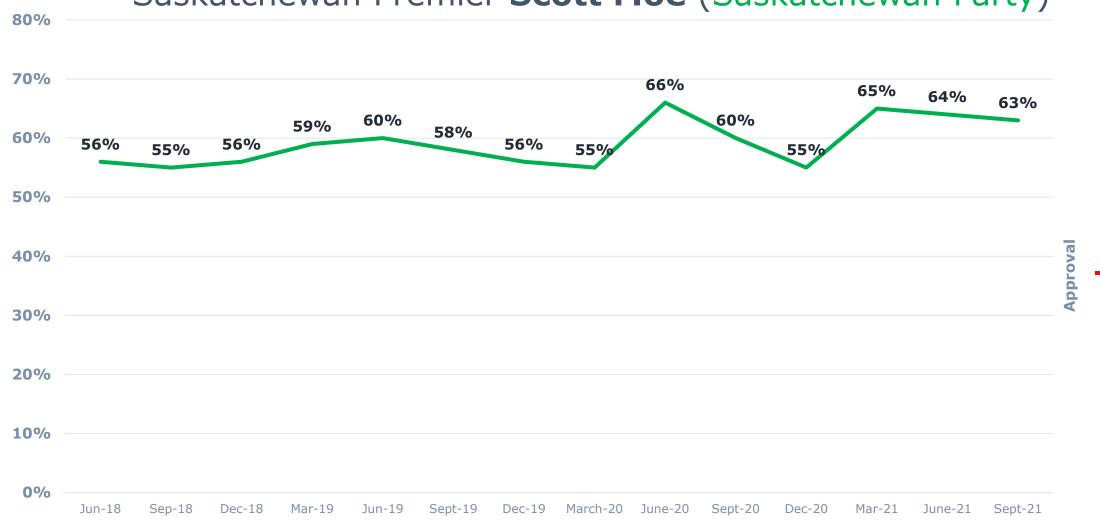


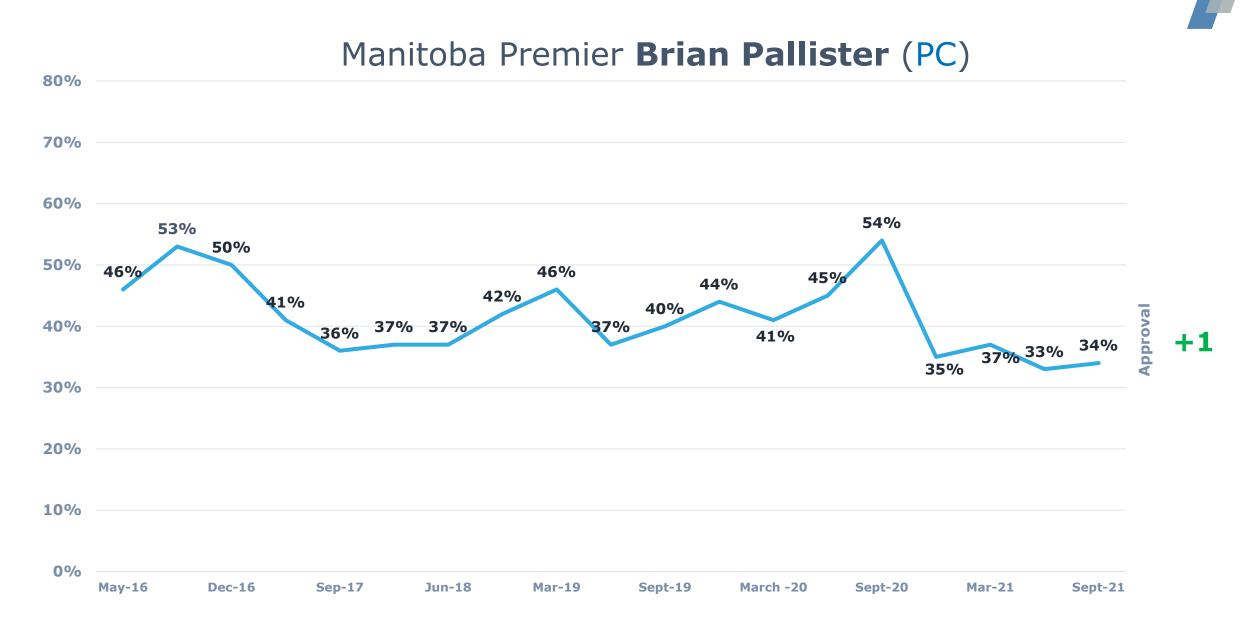
^{*} First measurement since being elected Premier...



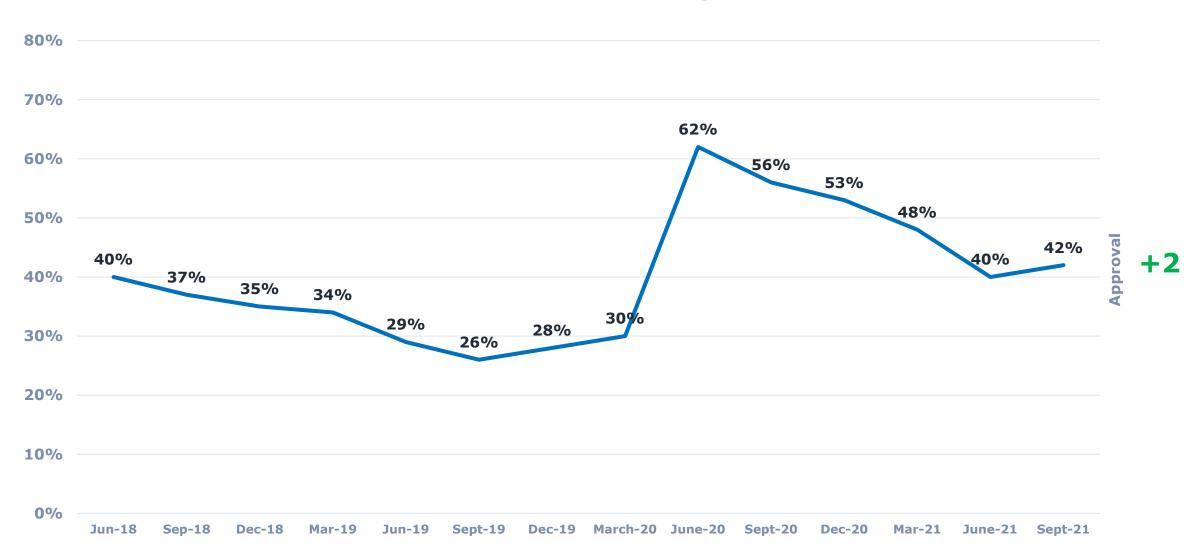




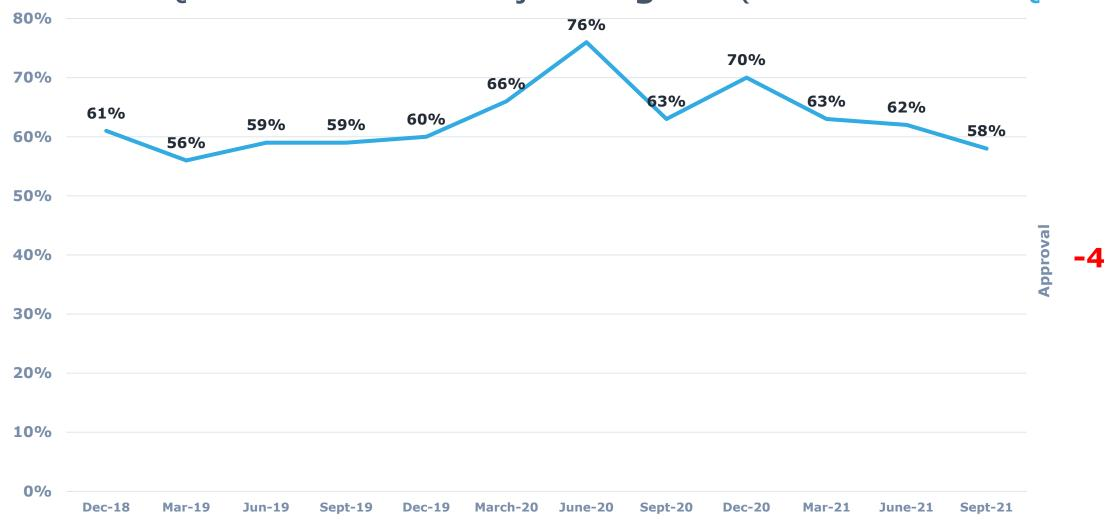




Ontario Premier **Doug Ford** (PC)



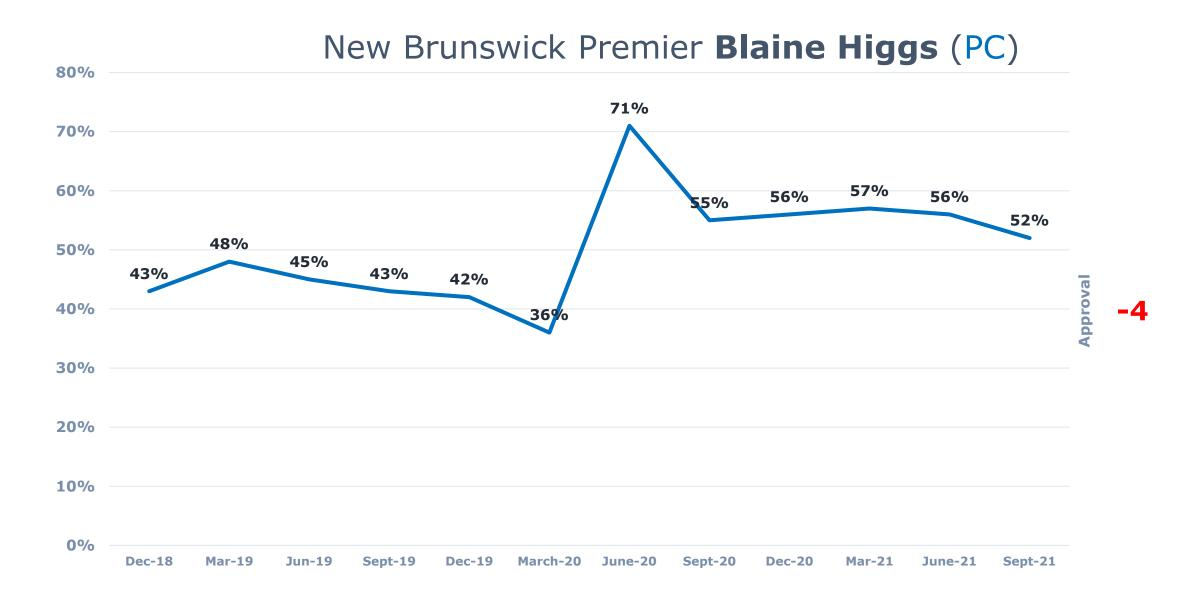
Quebec Premier François Legault (Coalition Avenir Québec)



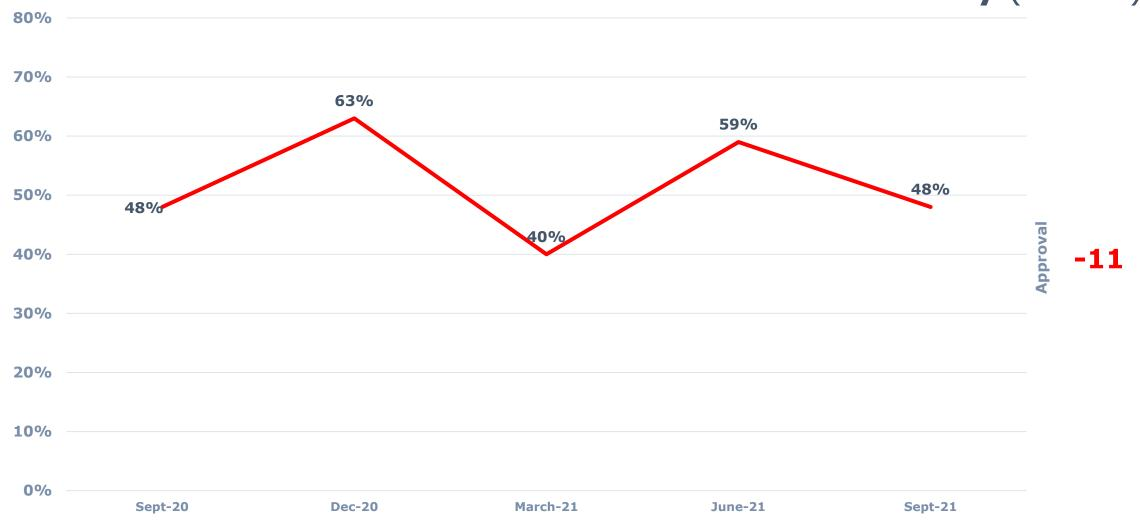
Nova Scotia Premier **Tim Houston** (PC)



First
Sounding



Newfoundland and Labrador Premier Andrew Furey (Liberal)





manu/

Maru is a world leading CX and Insights Software & Advisory Services company.

Maru was founded to disrupt the data and insight delivery industry with a combination of Software & Advisory Services delivering data in real-time via a unique service model. Maru helps its clients make informed decisions in near real-time by combining proprietorial software, deep industry experience and access to the best minds in research. Maru's flexible service model means our clients can choose to self-serve our Software directly to create, launch and analyze projects; or choose to utilize our Software with knowledgeable support from insights experts. Maru successfully delivers major national and international CX and CEM programs for Enterprise organizations.

Paint Better Pictures, Faster

NEW YORK / CHICAGO / SAN FRANCISCO / LOS ANGELES / LONDON / SOUTHAMPTON / EDINBURGH / BUENOS AIRES / TORONTO / VANCOUVER

www.marugroup.net

